



Safer Patient Positioning








New Product

Pink: The New Green



The Pink Pad. Now Biodegradable.

The safest Trendelenburg patient positioning system is now biodegradable; another first from Xodus Medical. With nearly a dozen US Patents and counting, Pink Pad solutions from Xodus Medical are simply first in patient (and environmental!) safety.

Independent Laboratory Tested & Certified to ASTM D5511 Standards for Biodegradability






The Pink Pad®

The Safest, Most Clinically-Proven and Preferred Trendelenburg Positioning Solution

Patent No. 8,464,720; 8,511,314; 9,161,876; 9,750,656; 9,782,287; 9,931,262; 9,949,883; 10,045,902; 10,285,890; 10,324,050 2,859,398; 11,484,456





Maximize Safety in Trendelenburg

The Pink Pad Trendelenburg Positioning System is an innovative, patented, clinically-preferred solution for increasing patient safety in Trendelenburg—preventing unwanted patient movement, while protecting nerves and skin against Hospital Acquired Pressure Injuries (HAPIs).



Safely Prevents Patient Sliding

Overcome the positioning challenges of steep Trendelenburg; even with heavy, high-BMI patients.



Utmost Protection Against HAPIs

Patented, immersive, enveloping materials are breathable, soft, moisture-wicking and insulative.



Proven Pressure Reduction

In a recent study, subjects on the Pink Pad ranging from 16-54 BMI (35.5 BMI avg.) saw a **43%** peakpressure reduction.



Significant Time Savings

Setup time under one minute could save your OR up to \$1,900 per procedure (value of OR time: \$100/minute)



A Material Difference

Clinical leaders in the world's top hospitals trust the Pink Pad's unique, HAPI-reducing material to maximize patient safety in steep Trendelenburg





New

Product The Pink Pad® AIR ASSIST

Safer, Easier Patient Transfer and Trendelenburg Positioning

Integrating The Pink Pad® into both top & bottom surfaces ensures skin protection, as well as patient stability in both Trendelenburg & Reverse Trendelenburg



- Lift-free transfer and repositioning for patients of all sizes
- Safely position high-BMI patients while protecting against Hospital Acquired Pressure Injuries and nerve damage
- Establish a clinical evidence-based best practice for reducing peak pressure and preventing unwanted patient movement





The Pink Pad - One Step



ш

N D B U R

A Safe, Streamlined, and Complete Trendelenburg Positioning System

Establish a best practice standard-of-care1 with a single-step, streamlined patient positioning system

Set up time under one minute saves your hospital up to \$1,900 per procedure*

*Based on OR costs of \$100/minute^{2,3}, and 20-minute average set up times for competitive systems

New **Product**



1: Journal of Gynecologic Surgery, 2021; A Prospective Randomized Trial of Antislip Surfaces During Minimally Invasive Gynecologic Surgery 2: OR Management News: What Is a Minute Worth in the OR? June 2018 3: Critical Care Medicine: January 2019 - Volume 47 - Issue 1 - p 41


The Pink Pad - Safe Assist

The Safest, Most Clinically-Proven and Preferred Trendelenburg Positioning Solution – Now Easier to Use

Easily transfer and position patients with integrated straps

Safely prevent patient sliding, HAPI formation, and nerve damage in Trendelenburg positions

Establish a clinical evidencebased best practice for reducing peak pressure and preventing unwanted patient movement





The Pink Reverse-T Ki

U.S. Patents: 8,464,720; 8,511,314; 9,161,876; 9,750,656; 9,782,287; 9,931,262; 9,949,883; 10,045,902; 10,285,890; 10,324,050; 11,484,456 Additional Patents Pending



Unique, patented materials provide complete protection against HAPIs; minimizing nonreimbursable care costs by avoiding preventable injuries and CMS Never-Events.

Complete Coverage for Every Patient

The Reverse-T Kit requires less than one minute to set up, while a single-use design minimizes crosscontamination risk and improves OR turnover times.





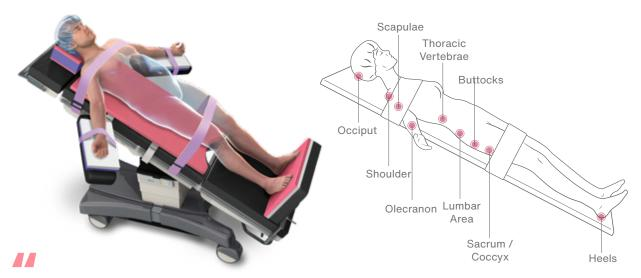
Xodus Medical is the exclusive sponsor of the **AORN Tool Kit** for the Prevention of Perioperative Pressure Injury. Scan to view up-to-date patient safety recommendations or visit xodusmedical.com/AORNtoolkit

Reverse-T Footboard

Pad (20"x12"x2")

(XD40548)





With patients weighing 450lbs or more, and BMIs in excess of 65, safe positioning can be a real challenge. Xodus Medical's Pink Reverse-T Kit not only prevented our patients from sliding, but did so safely.

- Alicia C, RN, BSN, Surgical Services Manager, Hartford, KY



Popular Configuration (XD40640) Includes:

- 1 Pink Pad Reverse Trendelenburg Pad w/ Posterior Support Contour
- Large Armboards (Pair) with DermaProx™
- 1 Lift Sheet
- 2 Sets of Skin-Friendly Body Straps
- Single-Use Adult Head Positioner
- #40548 Reverse-T Footboard Pad (20"x12"x2")



Popular Configuration (XD40643) Includes:

- 1 Pink Pad XL
- Large Armboards (Pair) with DermaProx™
- 1 Lift Sheet
- 2 Sets of Skin-Friendly Body Straps
- · Single-Use Adult Head Positioner
- #40548 Reverse-T Footboard Pad (20"x12"x2")



The Pink Hip Kit









Protection from **Head to Toe**

Maximize traction as well as protection against HAPIs with Hip Arthroscopy Boot liners



- Significantly reduces risk of HAPI formation
- Postless approach requires shorter traction time, makes distraction easier, and improves C-arm visualization to allow for a more complete dynamic exam
- Significantly reduces post-operative pain and recovery times
- Requires no change to surgical technique
- Allows for a greater range of motion during surgery, making complex procedures easier
- Kits available for various tables

"The nice thing with a postless system is that it truly prevents skin and nerve damage to the perineum. Hip Arthroscopy typically takes from 1-2 hours to perform, and a large amount of pressure is applied to the perineum area. That pressure can be associated with skin injury and nerve injury in as many as 30-35% of cases. If you can eliminate the post, you can actually reduce that complication rate to 0%.

— Joshua D. Harris, MD, Associate Professor of Ortho Surgery, Houston, TX



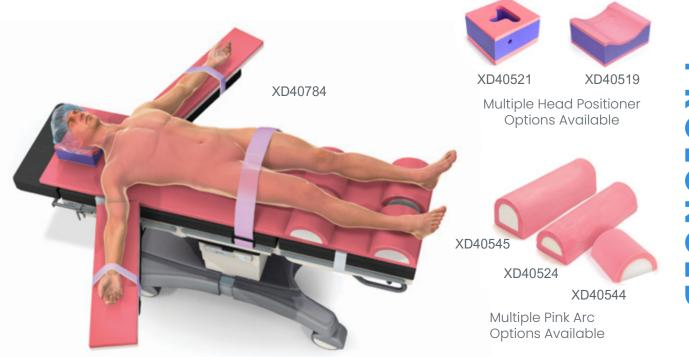


PinkProtect Kits[®]

Pressure Injury Prevention for Prolonged Patient Positioning

Patent No. 8.464720: 8.511.314: 9.161.876: 9.750.656: 9.782.287: 9.931.262: 9.949.883: 10.045.902: 10.285.890: 10.324.050: 11.484.456





- Featuring PinkProtect™ an immersive, enveloping, breathable and moisture-wicking material for the utmost protection against Hospital Acquired Pressure Injuries (HAPIs)
- Multiple materials with varying densities to deliver optimal pressure distribution
- Proven, skin-friendly positioners designed to improve patient safety throughout prolonged surgical procedures
- Unique designs tailored to the specific requirements of OR patient positioning

More Options Available at xodusmedical.com/PinkProtectOR





The Pink Lat Pack



A New Standard for Safe, Effective, and Efficient Lateral Positioning

Patent No. 8,464,720; 8,511,314; 9,161,876; 9,750,656; 9,782,287; 9,931,262; 9,949,883; 10,045,902; 10,285,890; 10,324,050; 11,484,456



Safety Maximized

Increase patient safety with DermaProx™ and PinkProtect™: breathable, moisture-wicking materials that gently immerse and envelop areas prone to pressure injury.

Standard of Care Emphasized

No customization required.
Regardless of weight or BMI;
The Pink Lat Pack™ provides a
safe, consistent standard of
care for every patient, in every
procedure, every time.

Efficiency Optimized

In clinical trials, an average of 15-20 minutes were saved during setup. When necessary, The Pink Lat Pack™ makes repositioning faster, safer, and easier.



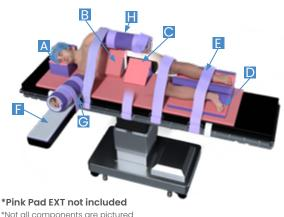


"Prior to working with Xodus Medical, a solution for lateral positioning that was both safe and efficient simply did not exist. The Pink Lat Pack™ combines skin-friendly materials with smart configurations that ensure a consistent standard of care. They save our OR a significant amount of time, especially during setup. Most importantly, the safety of our patients is better than ever."



— Dr. Domenico Savatta, MD Chief of Minimally Invasive & Robotic Adult Urologic Surgery New Jersey

Pink Lat Pack™ Available Configurations



XDLPK10004 - Savatta Pink Lat Pack™

- A. Adjustable Lateral Head Positioner (1)
- B. Multi-Angle Body Wedge (1)
- C. Small Body Wedge (1)
- D. Lateral Leg Positioner (Savatta Style) (1)
- E. Skin-Friendly Body Straps (7)
- F. Armboard Pads with DermaProx™ (1pr)
- G. Skin-Friendly Armboard Straps (1pr)
- H. One-Step™ Arm Protectors with DermaProx™ (1pr)



XDLPK10006 - Modified Pink Lat Pack™

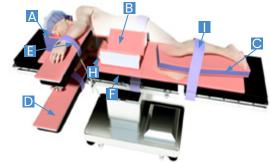
- A. Adjustable Lateral Head Positioner (1)
- B. Multi-Angle Body Wedge (1)
- C. Tapered Intra-Leg Positioner (1)
- D. Skin-Friendly Body Straps (4)
- E. Armboard Pads with DermaProx™ (1pr)
- F. Skin-Friendly Armboard Straps (1pr)



*Not all components are pictured

XDLPK10005 - Standard Pink Lat Pack™

- A. Adjustable Lateral Head Positioner (1)
- B. Multi-Angle Body Wedge (1)
- C. Tapered Intra-Leg Positioner (1)
- D. Pink Pad EXT™ (1)
- E. Skin-Friendly Body Straps (4)
- F. Armboard Pads with DermaProx™ (1pr)
- G. Skin-Friendly Armboard Straps (1pr)
- H. Lift Sheet (1)



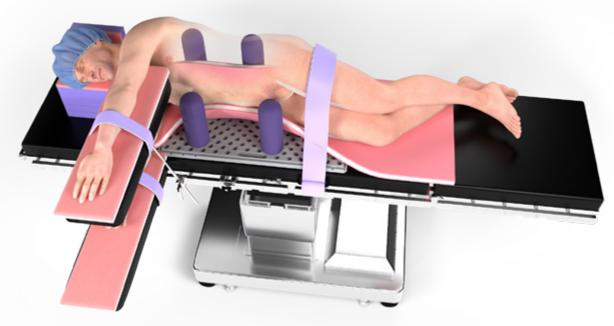
*Not all components are pictured

XDLPK10015 - Pink Lat Pack™: Thoracic

- A. Adjustable Lateral Head Positioner (1)
- B. Low Profile Lateral Wedge (2)
- C. Intra-Leg Positioner (1)
- D. Armboard Pads with PinkProtect™ (1pr)
- E. Skin-Friendly Arm Board Straps (2)
- F. Pink Pad EXT™ (1)
- G. Lift Sheet (1)
- H. Pink Arc (Axillary Roll) (1)
- I. Skin-Friendly Body Straps (3)

The Pink Peg Board Kit™





- A new standard for safe, effective and efficient lateral positioning.
- PinkProtect™ materials are immersive, enveloping, soft, breathable, and help maximize positioning security.
- Help prevent Hospital Acquired Pressure Injuries (HAPIs).
- Ultra-supportive cores distribute pressure over the most challenging positioning surfaces.



Unique high-density Peg Covers feature a seamless design that optimally balances HAPI reducing characteristics, as well as patient support and pressure distribution.









Reduce set up time, cost, and eliminate crosscontamination risks.



Setup time: less than one minute.



Eliminate the need for custom, off-label positioning solutions.



ATERAL DECUBITU

Our Most Popular Configuration (XDPBK10001) Includes:

- PinkProtect™ Armboard Pads w/ Straps
- PinkProtect™ Peg Board Pad
- Peg Board Adjustable Lateral Head Positioner
- Universal High-Density Peg Covers (4)
- Skin-Friendly Body Strap and Lift Sheet

Helpful Accessories Sold Separately:

- XD40945 3" Intra-Leg Positioner (shown at right)
- Pink Dual Layer Pads (additional protection for legs,
- feet, etc)
 - XD40771 (15" x 11" x 1")
 - XD40772 (8" x 11" x 1")
- PinkProtect Pink Arcs (Axillary Rolls)
 - XD40544 PinkProtect Standard Pink Arc (9" x 8" x 4")
 - XD40524 PinkProtect Medium Pink Arc (16" x 6" x 4")
- XD40549 Universal High-Density Peg Covers (case gty 16)
- XD40567 High-Density Double Peg Covers (case qty 16)



XD40567: Double Peg Covers


Additional Lateral Solutions

The Pink Stulberg Kit

- Help prevent Hospital Acquired Pressure Injuries (HAPIs)
- Achieve a precise fit for your specific equipment



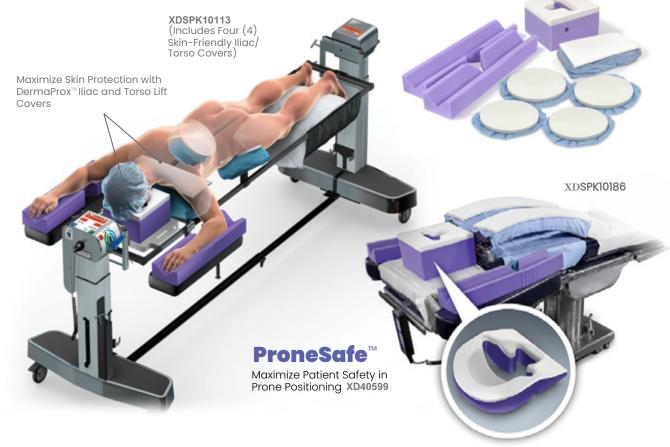
Visit xodusmedical.com/Stulberg for Kit Options and to Learn More



Surgical BackPacks

Big Green

Safe Spinal Table Positioning



Patient Safety Advantages

- Improve HAPI protection with DermaProx™; a unique, skin-friendly material that provides a soft, breathable, immersive, enveloping and moisture-wicking interface between the patient and the surgical table
- Enhance pressure distribution on high-risk patient areas and bony prominences
- Maximize patient safety while minimizing non-reimbursed care costs; avoid preventable injuries and CMS Never-Events
- Achieve a precise fit for your specific equipment with customizable kits

"The Xodus products have greatly decreased skin redness and breakdown on the chin and bony prominences during long spinal cases. I have greater peace of mind using these products knowing that our patients are safe and better protected."

- Mary Ann Pruskowski, RN, BSN, BSHA, CNOR, Neuro

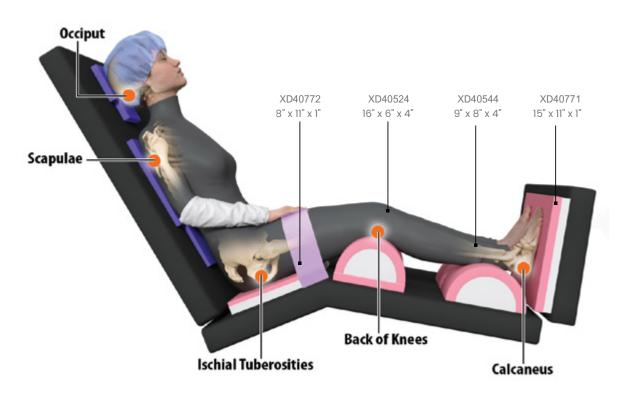




Shoulder Surgery Positioning Solutions



Complete Solutions for Proper, Safe Patient Positioning on a Multitude of Surgical Tables and Chairs



Enhanced Patient Safety For Your Preferred Positioning Technique



XD40763 Beach Chair Head Restraint with DermaProx™



XD40762 Two-Piece Beach Chair Head Wrap with DermaProx™



XD90403 Shoulder Arthroscopy Kit



Anesthesia Positioning Solutions



Provide anatomical support and complete protection against Hospital Acquired Pressure Injuries (HAPIs), while optimizing airway

management



XD40445 Prone Head Positioner with PinkProtect™ Top



XDNS30430 Nasotracheal Tube Immobilizer



XD40521 Prone Head Positioner with PinkProtect™ Top & Bottom



XD40518 Supine Head Positioner



XD40770 Side-Prone Head Positione with PinkProtect™ Top



XD40466 Ocular Head Positioner with Disposable Cover



XD40471 Lateral Head Positioner with Adjustable Heights & PinkProtect™ Top



XD40436 Vitrectomy Head Positioner



Cradle Head Positioner with PinkProtect™ Top

Low Profile Cradle Head Positioner with

PinkProtect™ Top

XD40519

XD40541



XD40599 ProneSafe Head Positioner (Large)



XD40699 (Pediatric)



XD40448 7" Prone Head Positioner with DermaProx™ Top XD40468 (Pediatric)









Maggio Adjustable Prone Head Positioner



Safer Skin Protection and Spinal Alignment for Surgical Patients

New Product

Top layer of DermaProx™ enhances HAPI

protection

Supportive base layer optimizes

pressure distribution





- Multiple layers enhance patient safety
 - Skin-friendly DermaProx™ top layer protects against Hospital Acquired Pressure Injuries (HAPIs)
 - · Materials optimized for both skin protection and long-term support
- Open-cell material helps manage moisture; protect patients' skin



Safer Single-Use Positioning





 Provides anatomically correct positioning of the head and neck

XD40409

Abduction Pillow

- Promotes proper positioning for optimal healing after surgery
- Concave sides and skin-friendly straps allow for a safe and secure fit

XD40411 Ulnar Nerve Protector

 Protects Ulnar Nerve from pressure related complications

XD40412 Heel Protector

 Protects Plantar Nerve

Essential Positioning



XD40432

XD40411

Protetor

Ulnar Nerve

Deluxe Laminectomy Arm Cradle



XD40420

Standard Laminectomy Arm Cradle



Straps



XD30210 Arm Board Strap



XD30220 Knee and Body Strap

Orthopedic Positioning



XD40410 Abduction Pillow, Large



XD40409 Abduction Pillow, Medium



XD40408 Abduction Pillow, Small





DERMAPROXT PADS



A Necessity for Every Pressure Injury Prevention Program

- Meets recommendations set forth by the AORN Tool Kit for the Prevention of Perioperative Pressure Injury
- Breathable, moisture-wicking, pressure-distributing material helps prevent HAPI occurrence
- Protects skin without the use of sticky adhesives; the removal of which may cause skin tears

	A B C D
Product #	Dimensions
(A) XD40527	11" x 8" x 0.5"
(B) XD40528	11" x 15" x 0.5"
(C) XD40529	11" x 15" x 1"
(D) XD40514	22" x 14" x 0.5"

Bariatric Positioning



XD40497 Abduction Pillow, Small



XD40452 Prone Head Positioner w/ DermaProx™ Top



XD40454 Donut Head Positioner w/ DermaProx™ Top



XD40437 Laminectomy Arm Cradle



XD40486 Child Prone Head Positioner w/ Dermaprox™ Top (small)

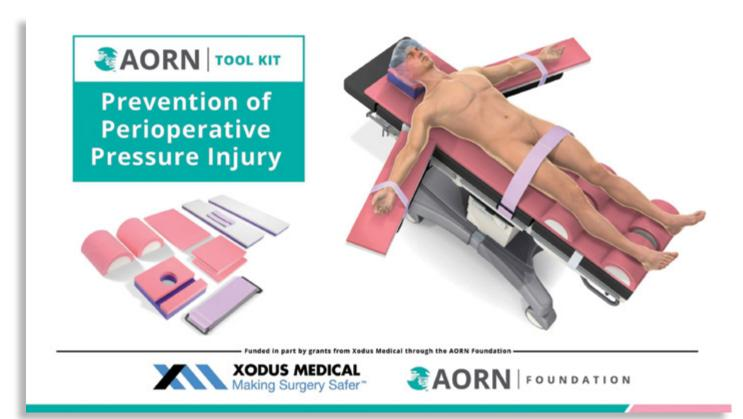


XD40451 Chest Roll



XD40449 Body Wedge







Xodus Medical is the exclusive sponsor of the AORN Tool Kit for the Prevention of Perioperative Pressure Injury. Scan to view up-to-date patient safety recommendations or visit xodusmedical.com/AORNtoolkit





Contact Xodus Medical to Schedule a Free CE Session!

Choose from Multiple Patient Safety Programs. Call for a Complete Listing.













LITBRPC006 R18 4/11/2023

